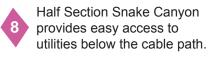
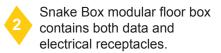
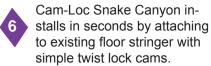


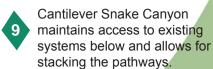


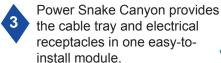
Turning Component allows for effortless changes in direction and parallel pathways.











Crossing Grid creates 4-way

intersections for trouble-free



Latch-Loc Snake Canyon installs in seconds to the access floor by latching onto the floor pedestal or the threaded rode adjuster.



Made in the USA

cable management.